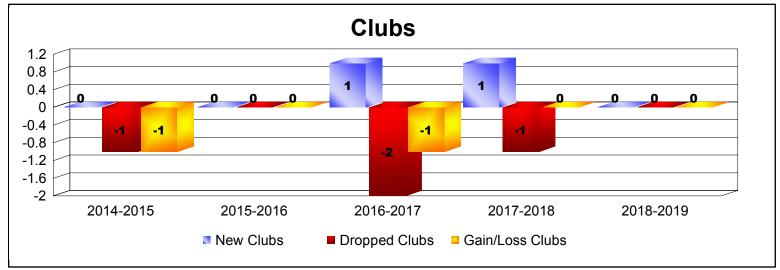
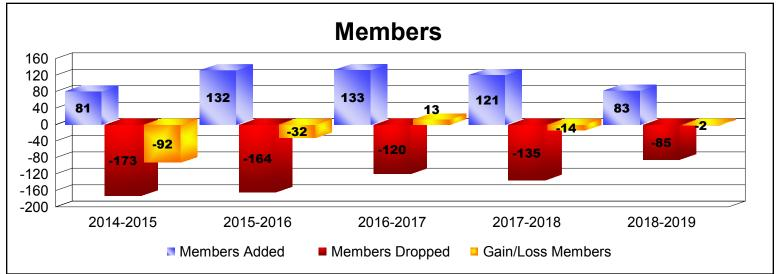
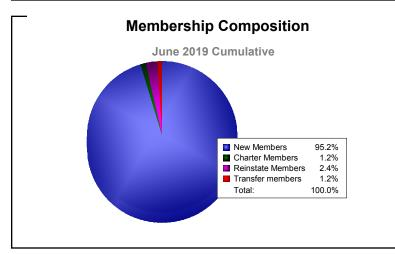
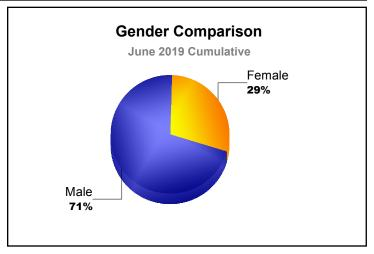
District 42 As of June 2019 Cumulative

Year	New Clubs	Dropped Clubs	Gain/ Loss Clubs	New Members	Charter Members	Reinstate Members	Transfer Members	Total Member Added	Total Members Dropped	Gain/ Loss Members
2014-2015	0	-1	-1	75	0	4	2	81	-173	-92
2015-2016	0	0	0	106	3	21	2	132	-164	-32
2016-2017	1	-2	-1	103	22	1	7	133	-120	13
2017-2018	1	-1	0	94	20	4	3	121	-135	-14
2018-2019	0	0	0	79	1	2	1	83	-85	-2
Average	0	-1	0	91	9	6	3	110	-135	-25









MBR0065 Page 1 of 1 10/3/2019 3:11:35PM